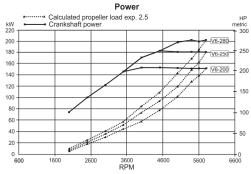
V6-200/250/280

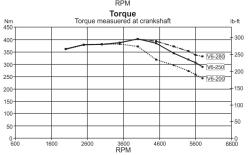


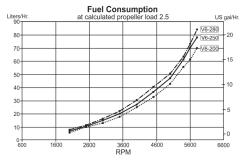
Technical Data

recinited bata			
Engine designation	V6-200 ¹⁾	V6-250 ¹⁾	V6-280 ¹⁾
Horsepower, kW (hp)	149 (200)	186 (250)	209 (280)
Engine speed, rpm	5800	5800	5800
Displacement, I (in³)	4.3 (262)	4.3 (262)	4.3 (262)
Number of cylinders	V6	V6	V6
Bore/stroke, mm (in.)	99.6/92.0 (392/3.62	99.6/92.0 (3.92/3.62)	99.6/92.0 (3.92/3.62)
Compression ratio	11.0:1	11.0:1	11.0:1
Fuel system	Spark Ignited Direct Injection	Spark Ignited Direct Injection	Spark Ignited Direct Injection
	, ,	,	,
Volvo Penta Aquamatic drive	SX	SX	SX
Volvo Penta Aquamatic drive Ratio		•	
·	SX 1.60:1, 1.66:1, 1.79:1, 1.89:1,	SX 1.60:1, 1.66:1, 1.79:1, 1.89:1,	SX 1.60:1, 1.66:1, 1.79:1, 1.89:1,
Ratio	SX 1.60:1, 1.66:1, 1.79:1, 1.89:1, 1.97:1, 2.18:1	SX 1.60:1, 1.66:1, 1.79:1, 1.89:1, 1.97:1	SX 1.60:1, 1.66:1, 1.79:1, 1.89:1, 1.97:1
Ratio Volvo Penta Duoprop drive	SX 1.60:1, 1.66:1, 1.79:1, 1.89:1, 1.97:1, 2.18:1 DPS 1.95:1, 2.14:1,	SX 1.60:1, 1.66:1, 1.79:1, 1.89:1, 1.97:1 DPS, TCC 1.95:1, 2.14:1,	SX 1.60:1, 1.66:1, 1.79:1, 1.89:1, 1.97:1 DPS, TCC 1.95:1, 2.14:1,
Ratio Volvo Penta Duoprop drive Ratio Dry weight with DP, incl.	SX 1.60:1, 1.66:1, 1.79:1, 1.89:1, 1.97:1, 2.18:1 DPS 1.95:1, 2.14:1, 2.32:1	SX 1.60:1, 1.66:1, 1.79:1, 1.89:1, 1.97:1 DPS, TCC 1.95:1, 2.14:1, 2.32:1	SX 1.60:1, 1.66:1, 1.79:1, 1.89:1, 1.97:1 DPS, TCC 1.95:1, 2.14:1, 2.32:1

- 1. No catalyst, no EVC
- 2. RATING 5, for pleasure craft applications
- 3. Approved for limited use







See note, page 2

V O L V O P E N T A

V6-200/250/280

Technical description:

Engine block and head

- Aluminum, deep skirt cylinder block with six bolt, powdered metal main caps for extra strength
- Hydraulic cam phaser for variable camshaft timing optimizes low end torque and high-end horse power

Lubrication system

- Pressure lubrication system with heavy duty engine oil cooler and remote oil filter
- Paper oil filter element reduces environmental impact of engine service
- · Cast aluminum structural oil pan

Fuel system

- Spark Ignited Direct Injection system with stainless steel returnless fuel rail and highpressure mechanical fuel pump
- High pressure direct injection facilitates a higher compression ratio and improved combustion
- Vapor separating fuel pump system with two electric pumps, pressure regulator, and water separating fuel filter

Intake and exhaust system

- · Low weight aluminum exhaust system
- Three inch riser option is a direct replacement for the standard height elbow

- Exhaust passages optimized for torque and power
- Collector (elbow) design reduces back pressure

Cooling system

- Equipped with Easy Drain, a one-point draining system for the raw-water portion of the cooling system
- Freshwater (closed) cooling system for engine and engine oil cooler
- Advanced Volvo VCS (yellow) coolant for superior corrosion and thermal protection

Ignition system

- Iridium tipped, side electrode spark plugs for reliability and extended service life
- Coil near plug ignition system

Electronic engine control

- Electronic Control Module (ECM) ensures constant, optimum performance, greater fuel efficiency and reduced emissions
- 4G ECM supports full diagnostics through connection on engine harness

Electrical system

- 12V corrosion-protected electrical system
- 120A marine alternator with internal transistorized voltage regulator
- · Re-settable circuit breaker for trim system
- Fuse protection of the electric fuel pumps and the fuel injection system
- Auxiliary stop switch in front of engine

Drive

- · Silent shift for smoother shifting
- Pattern-matched spiral bevel gears
- Exhaust through propeller hub, cavitation plate
- Break-away coupling between vertical shafts
- Standard tilt specification 52° (42° and 32° available as option on engine order)
- Built-in kick-up function to reduce damage, in the event the drive strikes an underwater object
- Easy access drive and transom shield anodes
- · Easily accessible TSK mounted flush port

Coastal Series package features

- · Water in bellows sensor
- · Drive oil level sensor
- Drive water in oil sensor
- Titanium ceramic corrosion protective coating

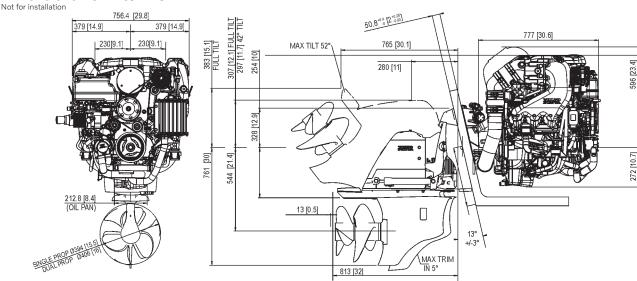
Power trim

 High capacity trim pump integrated with transom shield to ease installation and save space in engine compartment

Accessories

- · Sea strainer kit
- Easy Connect

Dimensions V6-240/DPS



More information

Contact your nearest Volvo Penta dealer for more information about Volvo Penta engines and optional equipment/accessories or go to www.volvopenta.com

Note: Power and fuel consumption measurements according to ISO 8665. Fuel octane of 90 RON (87 AKI) with 0% ethanol and density of 742g/liter, air temperature at 25°C (77°F), humidity of 30% and barometric pressure at 100 kPa (14.5 PS)). Operation at different conditions will influence engine power output and fuel consumption.