VOLVO PENTA

VOLVO PENTA AQUAMATIC DUOPROP

D4-150/230 DPH

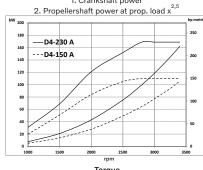
3.7 liter, in-line 4 cylinder

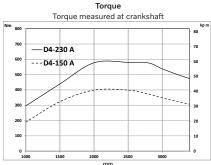


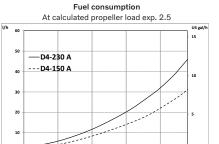
Technical Data

Product designation	D4-150A	D4-230 A
Crankshaft power, kW (hp)	110 (150)	169 (230)
Propeller shaft power, kW (hp)	106 (144)	162 (221)
Engine speed, rpm	3400	3400
Engine displacement, I (in³)	3.67 (223.7)	3.67 (223.7)
Engine configuration	in-line 4	in-line 4
Aspiration	turbo, after cooler	turbo, after cooler
Rating	R4*	R4*
Dry weight with DPH, kg (lb)	645 (1422)	645 (1422)
Propeller series	H2 - H10	H2 - H10
Ratio	1.85:1	1.85:1
Voltage	12V	12V
Emission compliance	IMO NOx, EU RCD Stage II, US EPA Tier 3	
Speed range, kn	25 - 45	25 - 45

Technical data according to ISO 8665. With fuel having an LHV of 42700 kJ/kg and density of 840 g/ liter at 15 °C (60 °F). Merchant fuel may differ from this specification which will influence engine power output and fuel consumption.







 $^{{}^{\}star}\text{R4.}$ For light planing craft in commercial operation.

D4-150/230 DPH

3.7 liter, in-line 4 cylinder

Technical description

Engine block and head

- Cylinder block and cylinder head made of cast iron
- · Ladder frame fitted to engine block
- 4-valve technology with hydraulic lash adjusters
- Double overhead camshafts
- Oil-cooled pistons with two compression rings and one oil scraper ring
- Integrated cylinder liners
- · Five bearing crankshaft
- Rear end camshaft transmission

Engine mounting

Flexible engine mounting

Lubrication system

- Replaceable separate full-flow and bypass oil filter
- · Seawater cooled tubular oil cooler
- Oil level and oil temperature sensors
- Crankcase oil separator, maintenance free unit

Fuel system

- Common rail injection system, 2000 bar
- Electronically controlled central processing system (EMS Engine Management System)
- Fuel pressure sensor that indicates clogging in fuel filters

• Single fine fuel filter of spin-on type, with water separator and water in fuel alarm

Air inlet and exhaust system

- Air filter with replaceable insert
- Crankcase gases vented into the air inlet
- · Exhaust elbow or exhaust riser
- Turbocharger, freshwater cooled
- · Loss of seawater alarm

Cooling system

- Thermostatically regulated freshwater cooling
- · Seawater cooled tubular heat exchanger
- Coolant system prepared for hot water
 outlet
- · Seawater impeller pump
- · Engine mounted seawater strainer

Electrical system

- Marine alternator (12V/150A or 24V/80A) prepared for Pulse Width Modulation (PWM)
- Automatic fuses for engine, transmission and EVC
- · Auxiliary stop switch in front of engine
- Engine available as 12V
- Power connections and fuses co-located in one connection box on engine

Electronic Vessel Control (EVC)

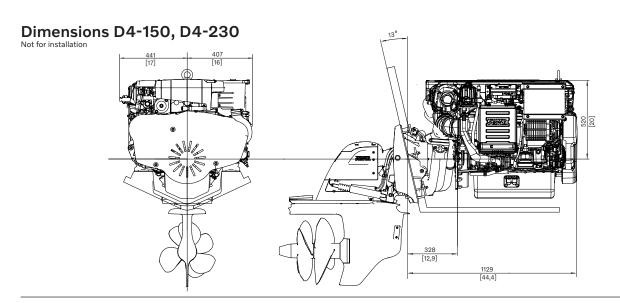
- Fully integrates the engines, electronics and EVC features with Glass Cockpit
- · Electronic shift and throttle as standard
- Support for Easy Connect app
- Maintenance Assistant with service alert

Drive

- Complete with transom shield, and installation components
- Max tilt angle 50° (adjustable)
- Protective aluminum anodes to prevent corrosion
- Built-in kick-up function to reduce possible damage, in the event the drive strikes an underwater object
- Electrical shifting performed by electronic actuator
- Fully integrated water inlet and exhaust system
- H-series propellers, isolated to prevent corrosion
- Fully hydraulic power-assisted steering system
- Compatible with 12 V

Option

U.S.C.G./MED (SOLAS)



Not all models, standard equipment and accessories are available in all countries. All specifications are subject to change without notice. The engine illustrated may not be entirely identical to production standard engines.

Contact your local Volvo Penta dealer for more information regarding Volvo Penta engines and optional equipment/ accessories or visit www.volvopenta.com

