


VOLVO PENTA INBOARD DIESEL

D13-800

12.8 liter, in-line 6 cylinder

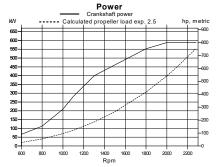


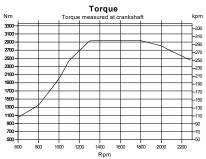
Technical Data

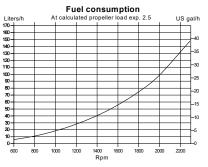
| reciffical Data | |
|--|--|
| Engine designation | D13-800 |
| No. of cylinders and configuration | in-line 6 |
| Method of operation | 4-stroke, direct-injected, turbocharged diesel engine with charge air cooler |
| Bore/stroke, mm (in.) | 131/158 (5.16/6.22) |
| Displacement, I (in³) | 12.78 (779.7) |
| Compression ratio | 16.5:1 |
| Dry weight bobtail, kg (lb) | 1450 (3197) |
| Crankshaft power, kW (hp) @2300 rpm | 588 (800) |
| Max. torque, Nm (lbf.ft) @ 1200 rpm | 2930 (2162) |
| Emission compliance | IMO NOx, EU RCD Stage II, US EPA Tier 3 |
| Rating | R5* |
| Recommended fuel to conform to | ASTM-D975 1-D & 2-D, EN 590 or JIS KK 2204 |
| | |
| Specific fuel consumption, g/kWh (lb/hph) @ 2300 rpm | 212 (0.343) |

Technical data according to ISO 8665. With fuel having an LHV of 42700 kJ/kg and density of 840 g/liter at 15 $^{\circ}$ C (60 $^{\circ}$ F). Merchant fuel may differ from this specification which will influence engine power output and fuel consumption.

*RATING 5. For pleasure craft applications, and can be used for high speed planing crafts in commercial applications







Technical description

Engine and block

- Cylinder block made of cast iron
- One-piece cast-iron cylinder head
- Ladder frame fitted to engine block
- Replaceable wet cylinder liners and valve seats/guides
- Drop forged crankshaft with induction hardened bearing surfaces and fillets with seven main bearings
- Four-valve-per-cylinder layout with overhead camshaft and center position of unit injectors
- Each cylinder features cross-flow inlet and exhaust ducts
- Gallery oil-cooled cast aluminum alloy pistons with three piston rings
- · Rear-end transmission

Engine mounting

• Flexible engine mounting

Lubrication system

- Integrated oil cooler in cylinder block
- Rear positioned twin full flow oil filter of spin-on type and by-pass filter

Fuel system

- · Electronic high pressure unit injectors
- Gear-driven fuel pump and injection timing
- Electronically controlled central processing system (EMS – Engine Management System)
- Single fine fuel filter of spin-on type, with water separator and water alarm

Air inlet and exhaust system

- Twin entry turbo technology with freshwater-cooled charge air cooler
- · Air filter with replaceable inserts
- Wet exhaust elbow/riser (option)
- Loss of sea water alarm

Cooling system

- Seawater-cooled plate heat exchanger
- Coolant system prepared for hot water outlet
- Easily accessible seawater pump in rear end of flywheel housing

Electrical system

 24V/110A plus an optional extra 24V/110A alternator

Instruments/controls

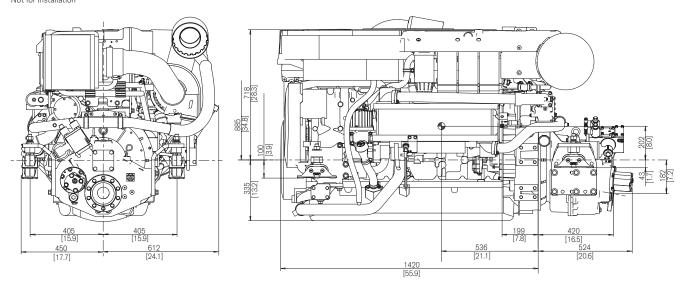
- Complete instrumentation/display packages, including e-key, the electronic key from Volvo Penta.
- Electronic shift and throttle
- · Plug-in connectors

Reverse gear

- ZF325-1AE and ZF325IV, with low speed as option, electronically shifted
- MGX-5096A and MGX-5114IV, with Quick-Shift® and low speed as standard, electronically shifted

Dimensions D13-800 with ZF325-1AE

Not for installation



Not all models, standard equipment and accessories are available in all countries. All specifications are subject to change without notice. The engine illustrated may not be entirely identical to production standard engines.

Contact your local Volvo Penta dealer for more information regarding Volvo Penta engines and optional equipment/ accessories or visit www.volvopenta.com



AB Volvo Penta

SE-405 08 Göteborg, Sweden www.volvopenta.com





Download the Volvo Penta dealer locator App for your IPhone or Android